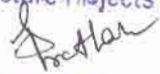


ARSS INFRASTRUCTURE PROJECTS LIMITED

DEETAILS OF ANNEXURES AS ON 31.03.2014

SL.NO	PARTICULARS	REMARKS
1	CLAUSE 35 MAIN PAGE	<u>ENCLOSED</u>
2	DISTRIBUTION OF SHAREHOLDING AS PER CLAUSE 35 OF THE LISTING AGREEMENT AS ON 31/03/2014	<u>ENCLOSED</u>
3	PROMOTERS AND PROMOTER GROUP	<u>ENCLOSED</u>
4	" PUBLIC " AND HOLDING MORE THAN 1% OF THE TOTAL NUMBER OF SHARES	<u>ENCLOSED</u>
5	" PUBLIC " AND HOLDING MORE THAN 5% OF THE TOTAL NUMBER OF SHARES	<u>ENCLOSED</u>
6	LOCKED - IN - SHARES	<u>ENCLOSED</u>
7	STATEMENT SHOWING DETAILS OF DEPOSITORY RECEIPTS(DRS)	<u>ENCLOSED</u>
8	STATEMENT SHOWING HOLDING OF DEPOSITORY RECEIPTS (DRS) WHERE UNDERLYING SHARES ARE IN EXCESS OF 1% OF THE TOTAL NUMBER OF SHARES.	<u>ENCLOSED</u>

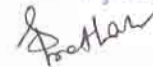
For ARSS Infrastructure Projects Ltd.



Company Secretary

Name of the Company :	ARSS INFRASTRUCTURE PROJECTS LTD		
Script Code, Name of the scrip, class of security :	5331633	Name of the Script	ARSSINFRA
Quarter ended :	31/03/2014		
Partly paid-up shares :-	No. of partly paid-up shares	As a % of total no. of partly paid-up shares	As a % of total no. of shares of the company
Held by promoter/ promoter group	0	0.00	0.00
Held by public	0	0.00	0.00
Total (D)	0	0.00	0.00
Outstanding convertible securities Compulsorily convertible preference shares	No. of outstanding securities	As a % of total no. of outstanding convertible securities	As a % of total no. of shares of the company, assuming full conversion of the convertible
Held by promoter/ promoter group	15,000,000	100.00	50.26
Held by public	0	0.00	0.00
Total (E)	0	100.00	50.26
Warrants	No. of Warrants	As a % of total no. of Warrants	As a % of total no. of shares of the company, assuming full conversion of warrants
Held by promoter/ promoter group	0	0.00	0.00
Held by public	0	0.00	0.00
Total (F)	0	0.00	0.00
Total paid-up capital of the company, assuming full conversion of warrants convertible securities Total (A+B+C)+ D+E+F)	29,843,230		100.00

For ARSS Infrastructure Projects Ltd




Company Secretary

ARSS INFRASTRUCTURE PROJECTS LIMITED

Table (I)(a) DISTRIBUTION OF SHAREHOLDING AS PER CLAUSE 35 OF THE LISTING AGREEMENT AS ON 31/03/2014

Category Code	Category of Shareholder	Number of Shareholders	Total Number of Shares	Number of Shares held in Dematerialised form	Total Shareholding as a percentage of total number of shares		Shares Pledged or otherwise encumbered	
					As a Percentage of (A+B)	As a Percentage of (A+B+C)	No. of Shares	As a Percentage
(I)	(II)	(III)	(IV)	(V)	(VI)	(VII)	(VIII)	(IX) = (VIII)/(IV)*100
(A) Shareholding of Promoter and Promoter Group²								
1. INDIAN								
(a)	INDIVIDUAL / HUF	8	2799648	2799648	18.8614	18.8614	2646648	94.54
(b)	CENTRAL / STATE GOVERNMENT(S)	0	0	0	0.0000	0.0000	0	0.00
(c)	BODIES CORPORATE	0	0	0	0.0000	0.0000	0	0.00
(d)	FINANCIAL INSTITUTIONS / BANKS	0	0	0	0.0000	0.0000	0	0.00
(e)	ANY OTHERS (Specify)	0	0	0	0.0000	0.0000	0	0.00
(f)	GROUP COMPANIES	0	0	0	0.0000	0.0000	0	0.00
(iii)	DIRECTORS / RELATIVES	0	0	0	0.0000	0.0000	0	0.00
SUB TOTAL (A)(1) :		8	2799648	2799648	18.8614	18.8614	2646648	94.54
2. FOREIGN								
(a)	BODIES CORPORATE	0	0	0	0.0000	0.0000	0	0.00
(b)	INDIVIDUAL (NRIs/FOREIGN INDIVIDUAL)	0	0	0	0.0000	0.0000	0	0.00
(c)	INSTITUTIONS	0	0	0	0.0000	0.0000	0	0.00
(d)	QUALIFIED FOREIGN INVESTOR	0	0	0	0.0000	0.0000	0	0.00
(e)	ANY OTHERS (Specify)	0	0	0	0.0000	0.0000	0	0.00
SUB TOTAL (A)(2) :		0	0	0	0.0000	0.0000	0	0.00
TOTAL HOLDINGS FOR PROMOTERS		8	2799648	2799648	18.8614	18.8614	2646648	94.54
(B) Public shareholding								
1. INSTITUTIONS								
(a)	CENTRAL / STATE GOVERNMENT(S)	0	0	0	0.0000	0.0000	0	0.00
(b)	FINANCIAL INSTITUTIONS / BANKS	0	0	0	0.0000	0.0000	0	0.00
(c)	GROUP COMPANIES	0	0	0	0.0000	0.0000	0	0.00
(i)	FOREIGN FINANCIAL INSTITUTIONS / BANKS	0	0	0	0.0000	0.0000	0	0.00
(d)	MUTUAL FUNDS / UTI	0	0	0	0.0000	0.0000	0	0.00
(e)	VENTURE CAPITAL FUNDS	0	0	0	0.0000	0.0000	0	0.00
(f)	INSURANCE COMPANIES	0	0	0	0.0000	0.0000	0	0.00
(g)	FII'S	2	8502	8502	0.0573	0.0573	0	0.00
(h)	FOREIGN VENTURE CAPITAL INVESTORS	0	0	0	0.0000	0.0000	0	0.00
(i)	QUALIFIED FOREIGN INVESTOR	0	0	0	0.0000	0.0000	0	0.00
(j)	ANY OTHERS (Specify)	0	0	0	0.0000	0.0000	0	0.00
SUB TOTAL (B)(1) :		2	8502	8502	0.0573	0.0573	0	0.00
B 2. Non-institutions								
(a)	BODIES CORPORATE	505	2996340	2996340	20.1866	20.1866	0	0.00
(b)	INDIVIDUAL	0	0	0	0.0000	0.0000	0	0.00
(i)	(CAPITAL UPTO TO Rs. 1 Lakh)	22201	6335924	6322697	42.6856	42.6856	0	0.00
(ii)	(CAPITAL GREATER THAN Rs. 1 Lakh)	59	1863273	1863273	12.5530	12.5530	0	0.00
(c)	ANY OTHERS (Specify)	0	0	0	0.0000	0.0000	0	0.00
(i)	TRUSTS	0	0	0	0.0000	0.0000	0	0.00
(ii)	CLEARING MEMBER	100	165737	165737	1.1166	1.1166	0	0.00
(iii)	NON RESIDENT INDIANS (NRI)	166	673806	673806	4.5395	4.5395	0	0.00
(iv)	DIRECTORS - RELATIVES	0	0	0	0.0000	0.0000	0	0.00
(v)	EMPLOYEE	0	0	0	0.0000	0.0000	0	0.00
(vi)	OVERSEAS BODIES CORPORATES	0	0	0	0.0000	0.0000	0	0.00
(d)	QUALIFIED FOREIGN INVESTOR	0	0	0	0.0000	0.0000	0	0.00
SUB TOTAL (B)(2) :		23031	12035080	12021853	81.0813	81.0813	0	0.00
TOTAL HOLDINGS FOR PUBLIC		23033	12043582	12030355	81.1386	81.1386	0	0.00
Total (A) + (B) :		23041	14843230	14830003	100.0000	100.0000	2646648	17.83
(C) Shares held by Custodians and against which Depository Receipts have been issued								
SHARES HELD BY CUSTODIANS								
(a)	SHARES HELD BY CUSTODIANS	0	0	0	0.0000	0.0000	0	0.00
(i)	Promoter and Promoter Group	0	0	0	0.0000	0.0000	0	0.00
(ii)	Public	0	0	0	0.0000	0.0000	0	0.00
SUB TOTAL (C)(1) :		0	0	0	0.0000	0.0000	0	0.00
(C)=(C)(1)		0	0	0	0.0000	0.0000	0	0.00
Grand Total (A) + (B) + (C)		23041	14843230	14830003	100.0000	100.0000	2646648	17.83

For ARSS Infrastructure Projects Ltd.



Company Secretary

**Statement Showing Share Holding Of Persons Belonging To The Category
"PROMOTERS AND PROMOTER GROUP" (As on 31.03.2014)**

Sr.No	Table (i)(b) Name of the Shareholder	Total shares held		Shares pledged or otherwise encumbered		Details of warrants		Details of convertible securities		Total shares (including underlying shares assuming full conversion of warrants and convertible securities) as a % of diluted share capital	
		Number of shares (A)+(B)+(C)	As a % of grand total (A)+(B)+(C)	Number of Share (V)	As a percentage (VI)-(V)/(III)*100	As a % of grand total (A)+(B)+(C) of sub-clause (i)(a)	Number of warrants held (VIII)	As a % total number of warrants of the same class (IX)	Number of convertible securities held (X)		As a % total number of convertible securities of the same class (XI)
(I)	(II)	(III)	(IV)	(V)	(VI)-(V)/(III)*100	(VII)	(VIII)	(IX)	(X)	(XI)	(XII)
1	SURASH AGARWAL	1,173,500	7.91%	1,173,500	100.00%	7.91%	0	0	381,619	2.54%	5.21%
2	MOHANLAL AGARWAL	761,750	5.13%	761,750	100.00%	5.13%	0	0	0	0.00%	2.55%
3	RAJESH AGARWAL	356,000	2.40%	356,000	100.00%	2.40%	0	0	838,860	5.59%	4.00%
4	SUNIL AGARWAL	65,398	0.44%	65,398	100.00%	0.44%	0	0	120,690	1.19%	0.82%
5	ANIL AGARWAL	290,000	1.95%	290,000	100.00%	1.95%	0	0	178,640	0.80%	1.38%
6	MEGHA SINGLA	75,000	0.51%	-	0.00%	0.00%	0	0	0	0.00%	0.25%
7	SHILPA AGARWAL	75,000	0.51%	-	0.00%	0.00%	0	0	0	0.00%	0.25%
8	RAMESH PRASAD AGRAWAL	3,000	0.02%	-	0.00%	0.00%	0	0	0	0.00%	0.01%
9	SIDHANT FINANCIAL SERVICES LTD	-	0.00%	-	0.00%	0.00%	0	0	12,450,000	83.00%	41.72%
10	RAMDULARI AGARWAL	-	0.00%	-	0.00%	0.00%	0	0	422,191	2.81%	1.41%
11	SABITA AGARWAL	-	0.00%	-	0.00%	0.00%	0	0	152,000	1.01%	0.51%
12	SANGITA AGARWAL	-	0.00%	-	0.00%	0.00%	0	0	152,000	1.01%	0.51%
13	SANJU AGARWAL	-	0.00%	-	0.00%	0.00%	0	0	152,000	1.01%	0.51%
14	SEEMA AGARWAL	-	0.00%	-	0.00%	0.00%	0	0	152,000	1.01%	0.51%
	TOTAL	2,799,648	18.86%	2,646,648	94.54%	17.83%	0	0	15,000,000	100.00%	59.64%

For ARSS Infrastructure Projects L

S. Prakash

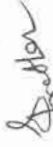
Company Secreta

ARSS INFRASTRUCTURE PROJECTS LIMITED

Statement Showing Share Holding of Persons Belonging To
The Category "PUBLIC." And Holding More Than 1% Of The Total Number Of Shares (As on 31.03.2014)

Sr.No	Name of the shareholder	Shares	Shares as a percentage of total number of shares (i.e., Grand Total (A) +(B)+(C) indicated in Statement at para (I) (a) above]	Details of warrants		Details of convertible securities		Total shares (including underlying shares assuming full conversion of warrants and convertible securities) as a % of diluted share capital
				Number of warrants held	As a % total number of warrants of the same class	Number of convertible securities held	As a % total number of convertible securities of the same class	
1	SREI EQUIPMENTS FINANCE PRIVATE LIMITED	600,000	4.04%	0	0	0	0	2.01%
2	SATHYAMOORTHY DEVARAJULU	540,000	3.64%	0	0	0	0	1.81%
3	TAO BUILDERS AND DEVELOPERS PVT LTD	343,000	2.31%	0	0	0	0	1.15%
5	BOMBAY CABLE CO. PVT. LTD.	200,000	1.35%	0	0	0	0	0.67%
6	ANITA CHAINRAI	192,500	1.30%	0	0	0	0	0.65%
7	BALRAM CHAINRAI	180,705	1.22%	0	0	0	0	0.61%
	TOTAL	2,056,205	13.85%	0	0	0	0	6.89%

For ARSS Infrastructure Projects Ltd.



Company Secretary

ARSS INFRASTRUCTURE PROJECTS LTD.				
(AS ON -31/03/2014)				
Statement Showing details " LOCKED - IN - SHARES "				
Sr.No	Name of the shareholder	Shares	Category	%age
	NIL	NIL	NIL	
TOTAL				

For ARSS Infrastructure Projects Ltd.



Company Secretary

(1)(c)(ii) Statement showing holding of securities (including shares, warrants, convertible securities) of persons (together with PAC) belonging to the category "Public" and holding more than 5% of the total number of shares of the company (As on 31.03.2014)

SR.NO	Name of the shareholder	Number of shares	Shares as a percentage of total number of shares [i.e., Grand Total (A)+(B)+(C) indicated in Statement at para (1)(a) above]	Details of warrants (Number of warrants held)	As a % total number of warrants of the same class	Details of convertible securities (Number of convertible securities held)	% w.r.t. total number of convertible securities of the same class	Total shares (including underlying shares assuming full conversion of warrants and convertible securities) as a % of diluted share capital
1		0	0	0	0	0	0	0
	TOTAL	0	0	0	0	0	0	0

For ARSS Infrastructure Projects Ltd.



Company Secretary

Statement Showing "GDR Shares"	
(II)(a) Statement Showing Details of Depository Receipts(DRs)	
ARSS INFRASTRUCTURE PROJECTS LIMITED (AS ON 31.03.2014)	
Sr.No.	Type of Outstanding DR (ADRs,GDRs,SDRs etc.)
	No of Shares underlying outstanding DRs. Shares underlying outstanding DRs as a Percentage of total number of shares (i.e Total (A)+ (B) + (C) Indicated in statement at para(I) (a) above)
1	GDRs
TOTAL:	

For ARSS Infrastructure Projects Ltd.




Company Secretary

(II)(b) Statement showing Holding of Depository Receipts (DRs) where underlying shares are in excess of 1% of the total number of shares.

ARSS INFRASTRUCTURE PROJECTS LIMITED (AS ON 31.03.2014)

Sr.No.	Type of Outstanding DR (ADRs,GDRs,SDRs etc.)	No.of Shares underlying outstanding DRs.	Shares underlying outstanding DRs.as a Percentage of total number of shares (i.e Total (A)+(B)+(C) Indicated in Statement at Para (I) (a) above)
1			
TOTAL			

For ARSS Infrastructure Projects Ltd.


Company Secretary